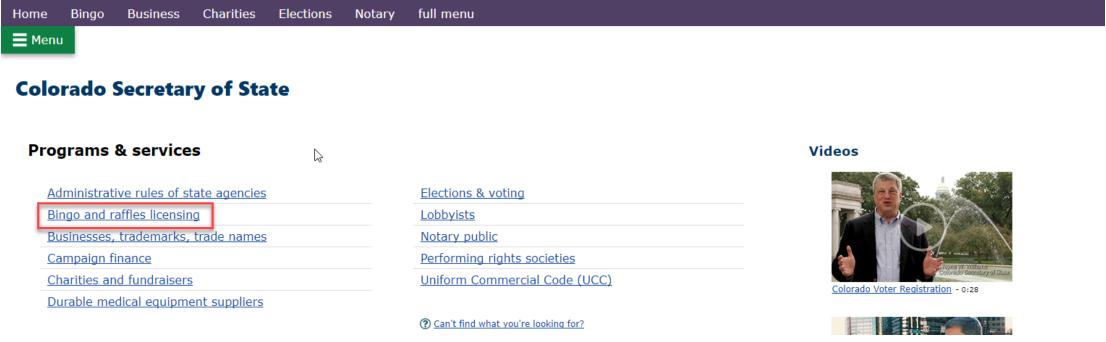
Instructions for Non-Profit New License Registration e-File



Welcome to Bingo – Raffle License Registration.

You may access the online application process from the Colorado Secretary of State site through Programs & services, Bingo and raffles licensing at www.coloradosos.gov



Bingo and Raffles

Attention: The Colorado General Assembly recently relocated the Bingo and Raffles Law from Article 12 to Article 24 in the Colorado Revised Statutes. The Colorado Secretary of State's office is in the process of updating existing website references. In the meantime, please use this Excel table to see <u>corresponding statutory references (XLSX)</u>.

e-File Renew a license | Instructions (PDF) Quarterly report | Instructions (PDF) If your organization has never been licensed, Apply for a new license | Instructions (PDF) For all forms and instructions, see the forms list Games managers Online training and certification Classroom training Help Consultation services FAQs List of licensed landlords, manufacturers & suppliers Progressive raffles fact sheet (PDF) Planning a raffle (PDF)

· Search bingo-raffle documents

News (archived news)

Our office will be closed on Monday, September 4, for Labor Day

Advisory Board

- Board members and schedule
- Advisory Board meeting minutes
- · Help shape Colorado's bingo-raffle rules

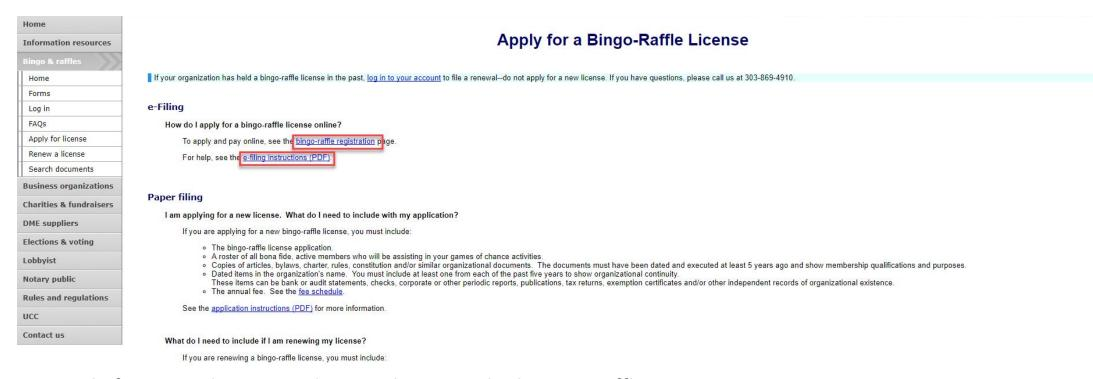
Tools & resources

- 2017 Bingo market study (PPTX)
- 2013 Bingo market study
- · Bingo toolkit
- · Charitable gaming financial reports
- Fee schedule
- Newsletters
- Success stories
- Tax-Exempt Organizations and Gaming IRS publication (PDF)
- News archive

Laws & rules

- Colorado Constitution, Article XVIII, Section 2
- Bingo/raffles statutes
- Bingo/raffles rules (PDF)
- . Laws and Rules Handbook (PDF)

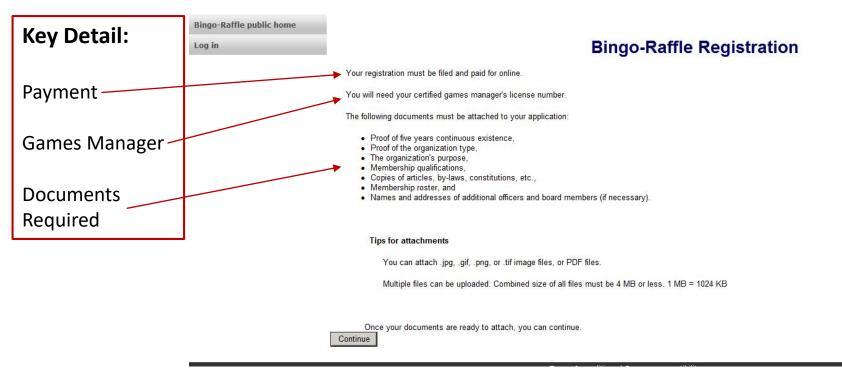
Apply for a bingo – raffle license.



To apply for a new license and pay-online, see the bingo – raffle registration page.

Required Documentation. See the <u>application instructions</u> for more information.

Be sure to review and complete all your application documents listed in the instructions prior to beginning the process.



Click Continue to proceed to the License Registration page

** Quick Reminder- Be sure to review and complete all your application documents listed in the applications instructions prior to beginning the process.



Begin your new license registration.

Bingo — Raffle New License Registration Organization Info

Bingo-Raffle Registration						
Organization info	Officers & members		Game types		Attachments	Sign & sub
Registration year This registration						
Organization's inf	formation					
Name*						
FEIN						
Type of organiz	ation* Choose type	•				
Date of incorpo	ration, or founding date	e if not a corporation*				
Number of activ	ve members in good sta	inding*	mm/dd/y	оуу		
Street						
* Address 1						

Enter Organization info, including the Registration year, Organization name, type of organization, date of Incorporation or founding date, number of members in good standing, address, phone and e-mail; select "Continue".

Bingo – Raffle New License Registration Officers & members



Proceed to complete the Officers & board members detail. You must add at least one officer or board member. You will need Name, Title and Address for each addition.

Bingo – Raffle New License Registration Officers & members



You will need to enter Name, Title and Address for each addition.

Bingo – Raffle New License Registration Officers & members



Once you add an Officer or board member, you have the option to add additional, or delete those already added. If you require more than 3 entries you may submit the additional in an attachment.

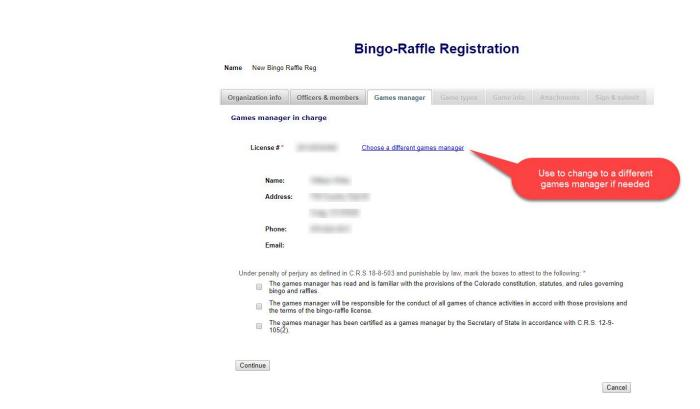
Bingo – Raffle New License Registration Officers & members



Officers & board members, If you require more than 3 entries you may submit the additional in an attachment. Attachments may be added towards the end of the process in the Attachments section. Select "Continue".



Enter the Games manager in charge. You may look up the games manager needed by entering the Games manager's certificate number and select Find. (Refer to Application Instructions for detail regarding Games Manager)



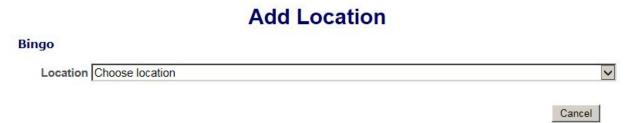
Once the Games Manager is selected, you may remove that selection and "choose a different games manager". To proceed you must review and mark the boxes to attest to the statements listed. Once complete, select "Continue".



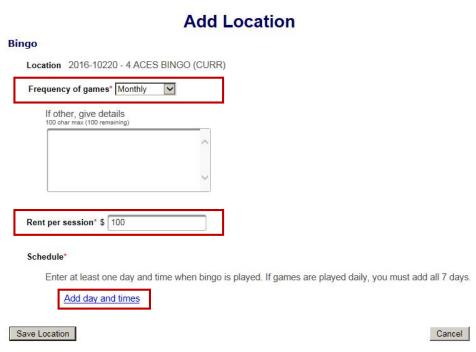
Choose the Game types you will register for, games you do not select will not display. You must enter the specific purpose for the net proceeds, select "Continue".



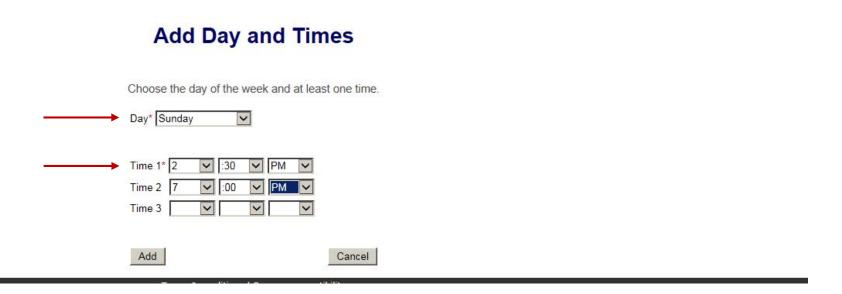
Complete the required Game info for each of the games types you have selected. You will start with the game you have chosen (in this picture Bingo). Proceed to add the location detail requested.



For Bingo, choose the location, or select "not a commercial hall". Select Submit when it appears.



Once the location is selected, choose the Frequency of games, Rent per session and add in the Day and times. Save Location.



Add the Day and times, at least one day of the week and one time, select "add".



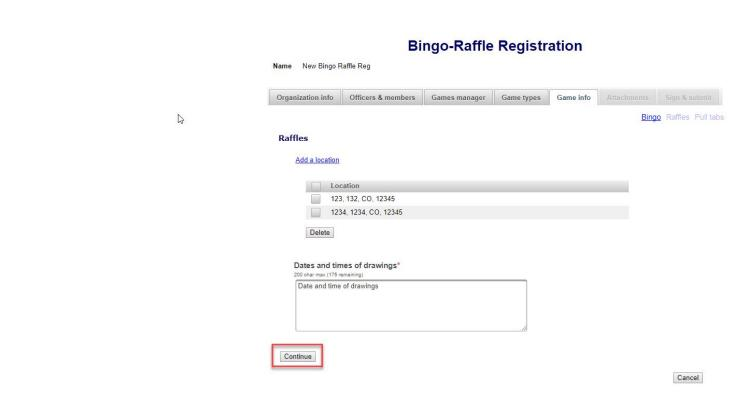
Once the location is added, all the information will display, you have the option to edit and may add up to 3 Bingo Locations. When complete select "continue" or the next game, if you selected one, in the upper right corner of your screen. You will now proceed to the next Game or to Attachments.



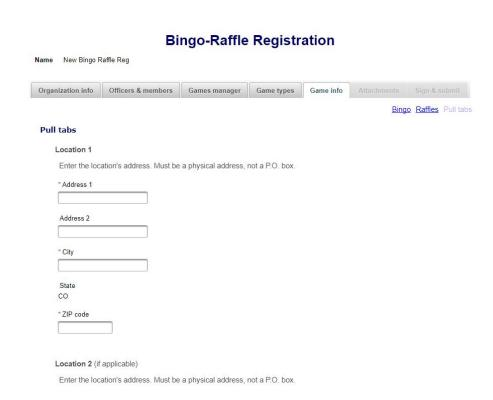
For Raffles, add a location for your Raffle registration and enter the dates and times of drawings.

Add Location Raffles Enter the location's address. Must be a physical address, not a P.O. box. Address 1* Address 2 City* State CO ZIP code* Cancel

For Raffles, you will need to enter the Address and "Save Location". You may enter up to 6 locations.

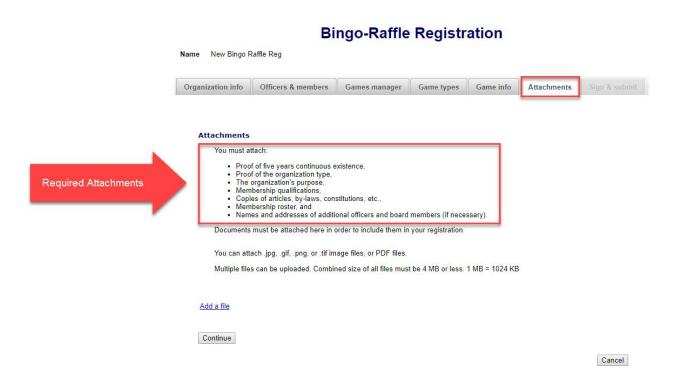


Once you complete all locations needed, select "Continue". If you selected Pull tabs you will be taken to that screen. If you did not select Pull tabs you'll be taken to Attachments.



For Pull tabs, you will be required to enter Address information for up to 2 Locations. Once you are done entering Address information select "Continue". This completes the Game info section.

Bingo – Raffle New License Registration Attachments



There are multiple attachments required for your registration. Be sure to have them complete and ready to upload prior to beginning the process. You can attach .jpg .gif .png .tif image files and PDF files.

Bingo – Raffle New License Registration Attachments



Once you select "add a file" you will be directed to the next page to Browse your files, give a description and then attach them to your registration.

Bingo – Raffle New License Registration Attachments



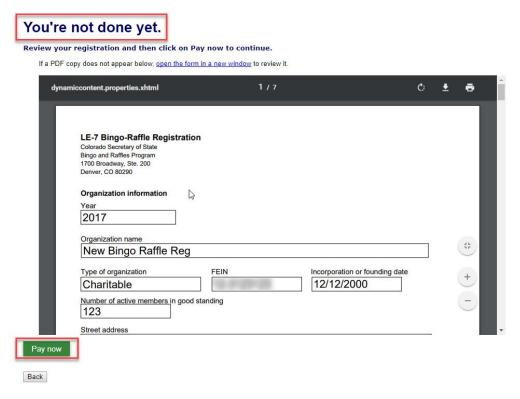
All attached files will display and allow you to Delete if needed. Once all are added select "Continue".

Bingo — Raffle New License Registration Sign & Submit



Sign & submit to complete your registration. The Filer's information includes, name and address. You will be given an opportunity to review your full application in PDF form. Once reviewed you must continue to Payment.

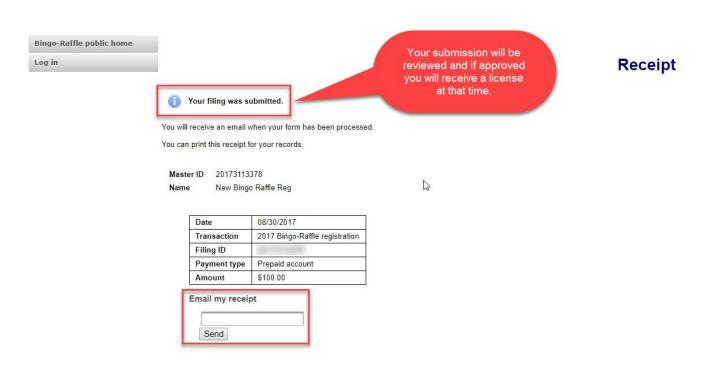
Bingo — Raffle New License Registration Sign & Submit



Review PDF. Once reviewed, you must continue to payment by selecting "Pay Now".



You may pay with Credit or Debit or Prepaid Account. Once submitted you will be taken to a receipt page.



Filing submitted. You will receive notice your filing was submitted and you may enter your email address to have your receipt sent to you.

Status and Notifications

Bingo – Raffle New License Registration Status and Notifications

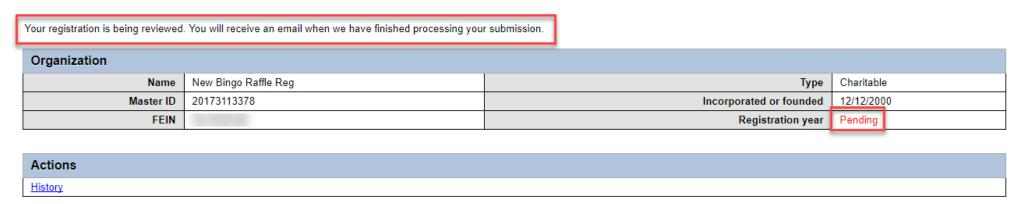
- Initial Submission Status is Pending
 - email notification to set up account
- Account set up- Login Status is Pending
 - Summary Page Registration year —Pending. * Message- Your registration is being reviewed. You will receive an email when we have finished processing your submission.
- Registration rejected- Status is Pending
 - email notification your application was rejected and why, and a link to Fix & Resubmit
- Registration approved Status is Current
 - email notification your filing was approved
- Registration ready for renewal Status is Expired (see Renewal Instructions)

To view the Status you will need to login to your Summary Page.

There are several different statuses your application may have and different notifications that inform you.


Bingo — Raffle New License Registration Pending

Summary



To view the Status you will need to login to your Summary Page. Prior to approval you will have a Pending status.

Summary



If your application has been rejected you will need to Fix & resubmit your application. Your status will remain Pending until approved.

Summary

Organization						
Name	New Bingo Raffle Reg	Туре	Charitable			
Master ID	20173113378	Incorporated or founded	12/12/2000			
FEIN		Registration year	2017			
Phone	123-123-1231	Email				
Street	123, 123, CO 12345					
Mailing	n/a					

License			
License #		Start	08/30/2017
Status	Current	Expire	12/31/2017
Games	Bingo, Pull tabs, Raffles	Renewal	You can renew starting 11/01/2017 if you have no outstanding quarterly report fines or filings.
Quarterly report exemption No		No	
Number of members in good standing 123		123	
Last games manager oath signed by			
Last authorized individual signature 123 123		123 123	

Games manager in charge

All games managers

Once your license is approved, you will see a Current status along with additional information on your Summary page.

• If you have Bingo-Raffle questions or need additional assistance please contact the Bingo-Raffles program by:

- Phone at 303-869-4910
 or
- Email at licensing@coloradosos.gov